Elizabeth A. Gibson Environmental Health Sciences Mailman School of Public Health Columbia University

Complex Chemical Mixtures in Environmental Epidemiology

Why care about mixtures?

- We are exposed to hundreds (thousands?) of chemicals at any single time point
- Traditionally, epi studies have focused on single-chemical analyses
 - This does not represent reality
- The combination of exposures likely induces different responses



Image: ec.europa.eu via Yanelli Núñez

What is a mixture?

- Actually, there is no strict definition
- According to NIEHS "a mixture must have at least three independent chemicals or chemical groups"
- Generally, exposure to a mixture indicates exposure to multiple "stressors" simultaneously
 - Chemical
 - Non-chemical (SES, diet, etc)

Million dollar question

- The necessity to assess exposure to mixtures is now well-recognized
- US EPA, NRC, and NIEHS all agree

How can we represent the compexity of reality in a (single) statistical model?

Million dollar question

- The necessity to assess exposure to mixtures is now well-recognized
- US EPA, NRC, and NIEHS all agree

How can we represent the compexity of reality in a (single) statistical model?

How do we deal with exposure to mixtures?

- This is still a very open question
- Existing methods have limitations
- There have been several workshops held by EPA and NIEHS to address this issue
- The most recent NIEHS workshop (2015) concluded that
 - Although some methods performed better than others, the presented estimated associations were still quite variable and not in agreement
 - 2 The choice of method should depend on the research question

Why do traditional methods fail?

- Chemicals are often highly-correlated
 - This means that they cannot go in the same regression model
 - ⇒ Large standard errors and unstable effect estimates
- Requires more flexible models
 - Group chemicals or assays
 - Drop some chemicals
 - Incorporate machine learning techniques

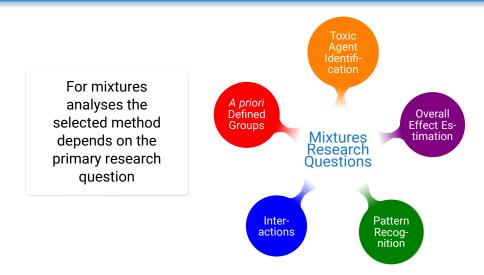
Some considerations

- No single method outperforms all others for all potential questions
- 2 Interpretability
- 3 Robustness (stable solutions)
- Computational scalability as N and/or p increase, some methods begin to fail
- 5 Exploration vs. hypothesis testing
- 6 Not a good idea to "blindly" use methods from other fields
 may need to adjust them first


Interpretability



Potential questions in mixtures analyses



Bird's-eye (over)view of existing mixtures methods



Comparing results across methods

- Generally a good practice
 - Especially if complementary methods
 - Sensitivity analyses to assess robustness of results
- If different methods address different questions, consistency in findings is welcome, but not expected
- If/when differences across methods are detected \rightarrow keep in mind what the aim of each method is!
- Trying different methods and choosing the answer we like the best should *always* be avoided
 - · I.e., no cherry-picking!

Overall mixture effect

- We may want to estimate the overall mixture effect
- As chemical concentrations in the mixture increase, do we observe corresponding changes in the outcome?



Overall mixture effect example

A cross-sectional study of water arsenic exposure and intellectual function in adolescence in Araihazar, Bangladesh *,**

Gail A. Wasserman^{a,b}, Xinhua Liu^c, Faruque Parvez^c, Yu Chen^d, Pam Factor-Litvak^c, Nancy J. Lolacono^c, Diane Levy^c, Hasan Shahriar^e, Mohammed Nasir Uddin^f, Tariqul Islam^e, Angela Lomax^c, Roheeni Saxena^c, Elizabeth A. Gibson^c, Marianthi-Anna Kioumourtzoglou^c, Olgica Balac^c, Tiffany Sanchez^c, Jennie K. Kline^{b,c}, David Santiago^c, Tyler Ellis⁸, Alexander van Geen⁸, Joseph H. Graziano^{c,*}

- Participants: 726 14–16 year olds whose mothers are participants in HEALS
- Exposure measurement: Blood As, Pb, Mn, Cd, and Se assessed at time of visit; maternal HEALS baseline creatinine-adjusted urinary As (mUAscr) used as indicator of *in utero* As exposure
- Outcome assessment: Culturally modified version of the WISC-IV, raw Full Scale scores

Overall mixture effect example (cont.)

Research question:

Is the metal mixture (As, Pb, Mn, Cd, Se, and maternal As) associated with intellectual function in adolescents?

Mixture method:

Bayesian Kernel Machine Regression (BKMR)



Overall mixture effect example (cont.)

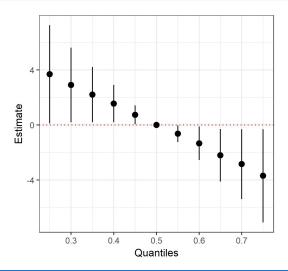
Bayesian Kernel Machine Regression (BKMR)

- · Uses a flexible function of the exposures in the mixture
 - Specified by a Gaussian kernel

$$K\left(\mathbf{z},\mathbf{z}'\right) = \exp\left\{-\sum_{m=1}^{M} r_m \left(z_m - z'_m\right)^2\right\}$$

- Identifies important mixture members
 - · Accounts for the correlated structure of the mixture
 - Incorporates a component-wise variable selection process
- Estimates potentially non-linear and non-additive exposure-response functions
- · Evaluates high-order effects, i.e. interactions
- · Bayesian framework allows overall effect estimation

Overall mixture effect example (cont.)



Identifying toxic agents

aka "bad actors"

- Which chemical(s) in my mixture are related to the outcome?
- Estimate chemical-specific independent effects
- While accommodating the (potentially very) high correlations among mixture members



Toxic agent example

Research question:

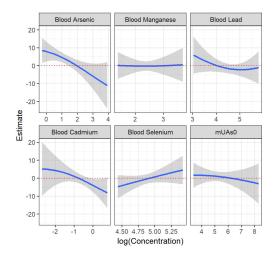
Is adolescent As exposure associated with intellectual function while accounting for Pb, Mn, Cd, Se, and maternal As exposure during pregnancy?

Mixture method:

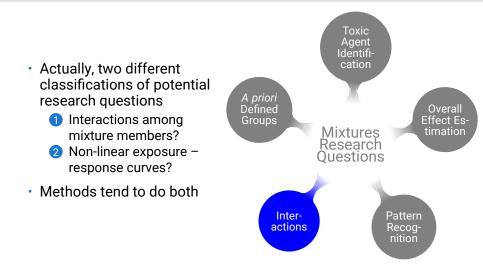
Bayesian Kernel Machine Regression (BKMR)



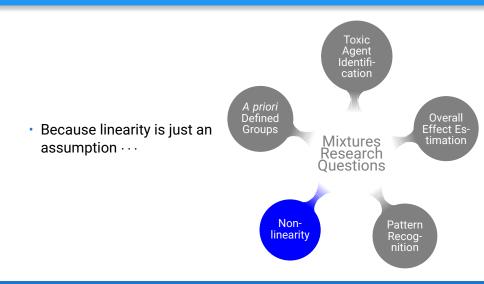
Toxic agent example (cont.)



Interactions & non-linearity



Non-linearity



Interactions among mixture members

- Combined health effects may be greater (or less) than the sum of independent effects
 - Potential synergism
- Most methods can accommodate a priori defined interactions
 - Need to hard code
 - $\bullet \ {\sf Dimensionality} \cdots$
- → Semi- or non-parametric methods preferred



Interactions and non-linearity example

Early life and adolescent arsenic exposure from drinking water and blood pressure in adolescence

Yu Chen^{a,b,*}, Fen Wu^{a,b}, Xinhua Liu^c, Faruque Parvez^d, Nancy J. Lolacono^d, Elizabeth A. Gibson^d, Marianthi-Anna Kioumourtzoglou^d, Diane Levy^d, Hasan Shahriar^e, Mohammed Nasir Uddin^e, Taruqul Islam^e, Angela Lomax^d, Roheeni Saxena^d, Tiffany Sanchez^d, David Santiago^d, Tyler Ellis^f, Habibul Ahsan^a, Gail A. Wasserman^b, Joseph H. Graziano^{4,++}

- Participants: 726 14–16 year olds whose mothers are participants in HEALS
- Exposure measurement: Creatinine-adjusted urinary As, blood Pb, Mn, Cd, and Se were assessed at time of recruitment
- Outcome assessment: Blood pressure measured at the time of recruitment

Interactions and non-linearity example (cont.)

Research question:

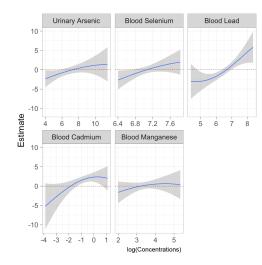
Is the relationship between adolescent As exposure and blood pressure linear while accounting for Pb, Mn, Cd, and Se? Do these metals interact?

Mixture method:

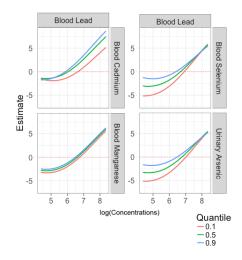
Bayesian Kernel Machine Regression (BKMR)



Interactions and non-linearity example (cont.)

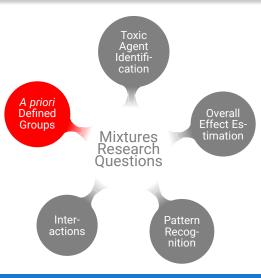


Interactions and non-linearity example (cont.)



A priori defined groups

- We might have some prior knowledge or hypothesis on how chemicals
 - Group naturally in the environment
 - Might share pathway to toxicity
- Methods exist to allow estimation both of group and within-group effects



A priori defined groups example

An overview of methods to address distinct research questions on environmental mixtures: an application to persistent organic pollutants and leukocyte telomere length

Elizabeth A. Gibson^{1†}, Yanelli Nunez^{1†}, Ahlam Abuawad¹, Ami R. Zota², Stefano Renzetti³, Katrina L. Devick⁴, Chris Gennings⁵, Jeff Goldsmith⁶, Brent A. Coull⁴ and Marianthi-Anna Kioumourtzoglou^{1*} ⁹

- Participants: 1,003 adults \geq 20 years of age included in NHANES 2001–2002
- Exposure measurement: 18 PCBs, dioxins, and furans measured in blood serum and adjusted for serum lipids
- Outcome assessment: Leukocyte telomere length (LTL) relative to standard reference DNA (T/S ratio) was measured in whole blood DNA

A priori defined groups example (cont.)

- Toxic equivalency factor (TEF): a measure of relative potency compared with that of reference dioxin TCDD
- Original study used potency-weighted sums
- Created three groups with varying TEFs
 - Non-dioxin-like PCBs (no TEFs)
 - Non-ortho PCBs (high TEFs)
 - Mono-ortho PCB 118, furans, and dioxins (mid-high TEFs)

A priori defined groups example (cont.)

Research question:

Which defined congener groups are associated with changes in log-LTL and what are the magnitudes of individual congeners' associations within those groups?

Mixture method:

Group Lasso



A priori defined groups (cont.)

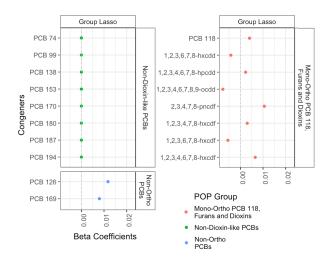
Group lasso

- Variable selection method:
 - · Uses a penalty term to constrain the regression model
 - Minimizes the sum of the absolute values of the coefficients

$$\min_{\boldsymbol{\beta} \in \mathbb{R}^p} \left(\left\| \mathbf{y} - \beta_0 \mathbf{1} - \sum_{\ell=1}^{L} \mathbf{X}_{\ell} \beta_{\ell} \right\|_2^2 + \lambda \sum_{\ell=1}^{L} \sqrt{p_{\ell}} \left\| \beta_{\ell} \right\|_2 \right)$$

- Keeps only those groups that are the most relevant to the outcome
- · Penalizes exposures within the same group equally

A priori defined groups example (cont.)



Exposure pattern recognition

- Why should we care about identifying exposure patterns to chemicals in a population?
 - Sources
 - Behaviors
- If we link these patterns to (multiple) adverse health outcomes
 - → Efficient regulations
 - \rightarrow Targeted interventions



Exposure pattern recognition example



- Participants: 342 pregnant women aged 18–35 from Mothers & Newborns cohort
- Exposure measurement: 5 phenols, 3 parabens, and 9 phthalate metabolites from spot urine samples collected during the third trimester, adjusted for specific gravity
- Exposure sources: Personal care product use assessed via questionnaire

Research question:

Are there patterns of phenol, paraben, and phthalate exposure in pregnant women, and are they associated with personal care product use?

Mixture method:

Principal Component Pursuit (PCP)




Principal Component Pursuit (PCP)

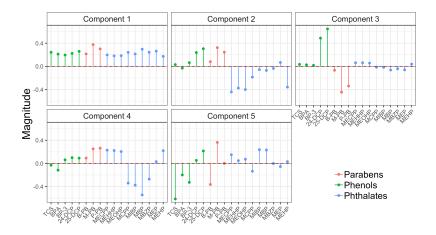
- Robust Principal Component Analysis (PCA)
- Data dimensionality reduction method adapted from computer vision
- Decomposes design matrix into low rank and sparse matrices
 - · Low rank matrix estimates consistent exposure patterns
 - Sparse matrix identifies unique events

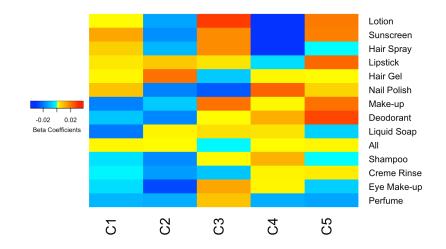
$$\min_{L,S} \|L\|_{\star} + \lambda \|S\|_1 + \frac{\mu}{2} \|L + S - X\|_F^2$$

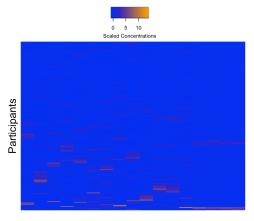
- Robust to noisy/corupt data
 - Not influenced by outlying values

PCP image example









Next steps

PCP methods extension

- Improve dependence on tuning parameters
- Extend to allow for non-negative solutions
- Implement novel penalty for values <LOD
- Nest within supervised model
- Assess performance and compare with existing methods
- Publish user-friendly R package



Acknowledgements

Big thanks to: Julie Herbstman Marianthi-Anna Kioumourtzoglou Jeff Goldsmith Yanelli Núñez Ahlam Abuawad

makLab

Funding: NIEHS F31 ES030263 PRIME R01 ES028805

Joe Graziano Gail Wasserman Yu Chen Brent Coull Chris Gennings

& engineering team: John Wright Jingkai Yan Robert Colgan

Photo credit: Mary Gamble Tiffany Sanchez CCCEH

Thank You!

e.a.gibson@columbia.edu